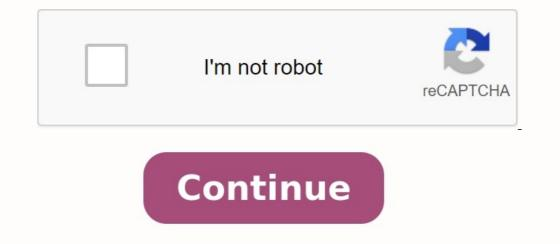


Non market apps













Android settings put secure install non market apps. Settings.secure.install non market apps. Install non market apps. How to enable installation of non-market apps on android. Non market apps enable. Android allow installation of non market apps.

Android is generally an open platform. You can use the Google Play Store to install applications and games or download the reservation and install the APK. This is not a practice we recommend. Google Play has so many security measures that it's actually hard to damage your phone while using it. As mentioned, some people may want to do this for a variety of reasons. There are currently two ways to install a third location without a store. The first is in stores that have third-party applications, such as F-Droid, Amazon Store and others. Here we have a list of them. The other is to download and do it yourself. Here's how to do both. Read more: How to Download and Install Google Play Store How to Install ApkSjoe Hindy / Android Automatic is the current way to install APK on Android. Google changed the method after the release of Android 8.0 Oreo and remains the same today with a few patches. It may be slightly different from your phone, but it works. Before we get started, here's how Google does it. It requires special authorization to install the APK file from the application that starts the installation. For example, if you use a browser to download an app, click DON'T NEED NOTIFICATION, you need to grant the browser, you need to grant the browser, you need to grant the browser permission to install the APK file you want to download and then download it. Start the installation by downloading or file browser. Any file browser will do. At the bottom of your phone, you will see a warning that you need to grant this application permissions to install the file. Note the program name at the top of the alert field, as this is what you need for a few more steps. Click Settings to continue. On the next page, find the app from the previous step and enable it. You should see a prompt to install the application. Go ahead and follow the installation. For example, if you click on a notification and use a browser to do so, you'll have to click the notification again at some point to be prompted to install. From now on, it works like any other application. You can find it in the application socket, where you can open platform. You can use the Google Play store to install applications and games or you can cancel the reservation and install APK yourself. This is not the practice we recommend. Google Play has so many security measures that it is really difficult to cheat the phone when it is used. It was said that some people could do this for various reasons. Currently, there are two ways to install the applications of other companies without a Play Store. The first of these are third-party software stores, such as F-Droid, APP Store ampazy and others. We have a list of those who are here. The second is to download and install a Google Play Store How to install Apksjoe Hindy Part 3 / Android Authority is now the current way of installing APK on your Android phone. Google has changed the method with the release of Android 8.0 Oreo and, apart from a few substitutes, remains the same to this day. This may vary slightly depending on the phone, but it works. Before we start, Google does it here. You must grant a program that initiates the installation, a clear permit to install APK. For example, if you use a browser to download the application and click Download the post, you must allow the browser to install PAC. If you use a file browser, you must properly give it the permissions. Find the PAK package you want to download and then download it. Initiate the installation using a browser downloaded files or files. Any file browser will do it. A warning will appear at the bottom of the phone informing that you must agree to install the file. Pay attention to the name of the program at the top of the warning block, because it will be needed for other activities. Click the "Settings" button to continue. On the next page, find a program from the previous step and switch it. There should be a prompt to install the program. Go ahead and follow the installation structions you want to install. Note - sometimes it may be necessary to start the installation again. For example, if you click the message again to get the installation string after downloading the application. From that moment he behaves like any other program. You can find it in application drawers where you can open it and use it as usual. Some programs canInstalling devices because of compatibility problems and we can't do much for the good. Otherwise it is quite easy. You can undo Joe Hindi/Android Authority install permits after installing the third party app so that no other programs are installed without your message. Most apps, such as Firefox or Amazon, do not use this privilege, but it is better to be safe than to regret. The following is how to undo the permission to install apps. Open the phone settings menu. Click the search box and type "unknown" without guotes. The search window should see the option. Tap it on the next screen click "Install unknown apps". Find the app that you want to undo and withdraw it. In some devices, this may look different. Samsung allows you to switch directly from the menu, while Android allows you to switch directly from the menu, while Android allows you to touch the apps separately. Note. We recommend using the search feature as each Android phone has this process, but OEM settings can place the menu elsewhere. With the search feature you will get there for the first time. Professional advice - below is how to install and use third -party app stores - Joe Hindi / Android Authority third -party app stores are the easiest way to install third -party APK files outside the Google Play Store. Unfortunately, a third -party app store will have to be installed for this purpose, but then it will be very easy. Download the selected third -party app store and install it using the above method. This is a third -party apk file, so you need to install it as one. After installing the store, open it and find the app. Download the app and install it. Clicking "Install" will show the same statement as in previous steps on the permission. Return to the app and try to install the app again. This time it should work. This setup process must only be done once. If you have a store permissions, the app store must be downloaded and installed without problems. How to install APK before Android 8.0 Oreo This method is technically outdated. However, we wanted to keep it if someone appears here with a very old Android. If your phone uses Android 8.0 Oreo or later, this method will not work. Download the APK file you want to install and make sure you have a file researcher installed. Go to your phone settings. Click Security. Scroll down until you see unknown sources and set the flag. Open the browser file and go to the download folder that has the apc file. Press the APK and install the application according to the instructions. When you are finished, return to the settings and remove the unknown source box to prevent even more unwanted installations. In addition, the most common questions about the best third -part apps for Android and other options I installed do not work. well. For example, you will not install the App Store Samsung on any phone. Need Samsung's phone. Does it work on Android TV? In fact, yes. Use the TV (Google Play) member to transfer the APK file from your phone to the TV. Then install the APK file using the file browser. You will have to provide permission to install unknown files as well as on your phone. Why is it written that the installation failed? The most likely answer is that the application is not compatible with your device. Check the source to make sure there are no other versions to try. Are third -party applications as good as Google Play? In fact, no, no. You laugh with the quality of Google Play Ecosystem to get rid of Google's ecosystem. Some application stores work better in certain relationships. For example, F-Droid is perfect for open source applications. However, overall, Google Play is connected and works best with Android Tuning application. The setup icon looks like a gray gear or key icon in the application list. 2 Scroll down and click "Security". This menu allows you to confidentiality. In some devices, this parameter can be called screen and security. Advertise the 3 flag box next to an unknown source. Including this option allows you to install applications on your device from non -Play Store sources. You will need to confirm the event in the window. Some devices may need to change the switch instead of checking the box. In this case, move the unknown source switch to the position. 4 Click OK to confirm. This confirms your event and checks the unknown source field. Advertise to add newQuestion Is it safe to download? It depends on what you are trying to download. Be careful. Do not download if it is blocked by your browser. Ask a question Advertisement This article was written by the wikiHow's content management team closely monitors our editorial work to ensure that every article is based on solid research and meets our high quality standards. This article has been viewed 121,328 times. Contributors: 5 Updates: 2022 October 25 Views: 121,328 times. Contributors: 5 Updates: 2022 October 25 Views: 121,328 times. Contributors: 5 Updates: 2022 October 25 Views: 121,328 times. Contributors: 5 Updates: 2022 October 25 Views: 121,328 times. Contributors: 5 Updates: 2022 October 25 Views: 121,328 times. Contributors: 5 Updates: 2022 October 25 Views: 121,328 times. Contributors: 5 Updates: 2022 October 25 Views: 121,328 times. Contributors: 5 Updates: 2022 October 25 Views: 121,328 times. Contributors: 5 Updates: 2022 October 25 Views: 121,328 times. Contributors: 5 Updates: 2022 October 25 Views: 121,328 times. Contributors: 5 Updates: 2022 October 25 Views: 121,328 times. Contributors: 5 Updates: 2022 October 25 Views: 121,328 times. Contributors: 5 Updates: 2022 October 25 Views: 121,328 times. Contributors: 5 Updates: 2022 October 25 Views: 121,328 times. Contributors: 5 Updates: 2022 October 25 Views: 121,328 times. Contributors: 5 Updates: 2022 October 25 Views: 121,328 times. Contributors: 5 Updates: 2022 October 25 Views: 121,328 times. Contributors: 5 Updates: 2022 October 25 Views: 121,328 times. Contributors: 5 Updates: 2022 October 25 Views: 121,328 times. Contributors: 5 Updates: 2022 October 25 Views: 121,328 times. Contributors: 5 Updates: 2022 October 25 Views: 121,328 times. Contributors: 5 Updates: 2022 October 25 Views: 121,328 times. Contributors: 5 Updates: 2022 October 25 Views: 121,328 times. Contributors: 5 Updates: 2022 October 25 Views: 121,328 times. Contributors: 5 Updates: 2022 October 25 Views: 121,328 times. Contributors: 5 Updates: 2022 October 25 Views: 121,328 times. Contributors: 5 Updates: 2022 October 25 Views: 121,328 times. Contributors: 5 Updates: 2022 October 25 Views: 121,328 times. Contributors: 5 Updates: 2022 October 25 Views: 121,328 times. Contributors: 5 Updat page that has been read 121,328 times. Join the G. Wiesen community Last modified: 2023 January 25 Non-market economies often exist in an environment where money is exchanged for goods and services. This type of economy can be seen in many countries and regions of the world, where people obtain food and other necessities through hunting and gathering. This type of economies is based "primitive", but it has a number of advantages that market economies of the world, where people obtain food and other necessities through hunting and gathering. largely on the difference between many modern economic systems and past cultures where money was useless and unnecessary. Though their numbers are dwindling, there are a number of modern countries and regions where people continue to thrive and exist in this type of economy. The long-term effects of a market economy often undermine a non-market economy and ultimately lead to the creation of a new market economy. As a result, non-market economies often develop in isolation and can be shielded from the influence of various organizations from other countries. money, and people in such economies work to produce or obtain what they need, rather than trading their time and skills for financial gain. It tends to emphasize the quality of work that comes naturally in a non-market economy and the importance of time spent working with family and friends. Not the basis of a market economyThe interaction of small social groups and family members and friends. In such an economy, one will collect food or fish for money and the need to survive. For such an economy, almost nothing is desired from the local social structure, so that families and groups can be fully isolated and protected. Although changes in many modern social values have changed the cultural behavior, there is an extension of the early era in which such an economy dominates. to behave.